TOTO_®

LT540G

Undercounter Lavatory

FEATURES

- 21-1/4"x 14-3/8"
- Space saving rectangle undercounter design ideal for narrow countertops
- CeFiONtect[™] ceramic glaze prevents debris and mold from sticking to ceramic surfaces, leading to fewer chemicals and less water in cleaning
- Generous wash basin
- Front overflow
- Mounting assembly complete with installation template and mounting screw set for wood countertops
- THU410 is required for marble/granite type counter top installation and must be purchased separately





MODELS

 LT540G With CeFiONtect glazing (#01, #12)

COLORS/FINISHES

#01 Cotton
 #12 Sedona Beige

CODES/STANDARDS

- Meets and exceeds ASME A112.19.2/CSA B45.1
- Certifications: IAPMO(cUPC), State of Massachusetts, City of Los Angeles, and others
- Meets ADA guidelines and ANSI A117.1
 requirements when countertop is installed 864mm
 (34") from finished floor and lavatory is installed
 205mm (8-1/8") minimum from front edge.





PRODUCT SPECIFICATION

The undercounter lavatory shall be made of vitreous china. Lavatory shall be 21-1/4"in length and 14" in width. Product shall be with overflow and lavatory shall include mounting assembly. Lavatory shall have CeFiONtect ceramic glaze. Lavatory shall be TOTO Model LT540(G)_____.

Undercounter Lavatory

SPECIFICATIONS

1-1/4" O.D. Waste

Size 23-1/4"W x 16-3/8"D Basin 21-1/4"W x 14-3/8"D

One Year Limited Warranty Warranty

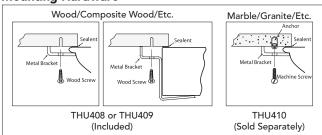
Vitreous china Material

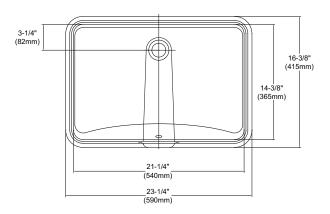
Shipping Dimensions

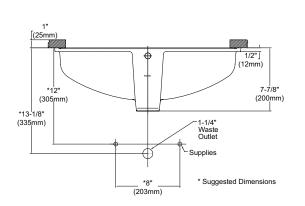
Shipping Weight 25.5 lbs. 24"W x 17-1/8"D x 9-1/4"H

INSTALLATION NOTES

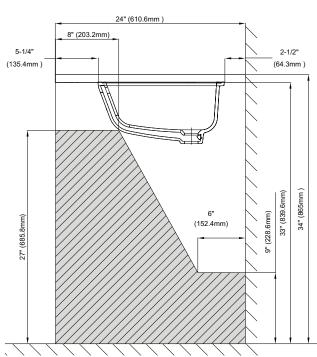
Mounting Hardware







ADA Installation Guide



These dimensions and specifications are subject to change without notice